

Transfer Arizona student State next steps University





Your admit packet: what's inside



Your admission letter

It's your official offer to join ASU. You can frame it, put it on the fridge, tweet it, snap it — whatever you do with it, you should be proud.



Your guide to My ASU

My ASU will be your digital home during your time at ASU, so you need to learn how to use it. Your class schedule, finances, major map — and everything else you need to stay organized and succeed — are there.



ASU is stuck on you

For your laptop, water bottle, notebook or anything else you can put stickers on, show off that new ASU pride with your Sun Devil sticker pack.

Your next steps

They say the longest journey begins with a single step. Well, enrolling at ASU isn't really a "long journey," but it does begin with one step, followed by a few more. Start taking your steps and checking them off as you complete them so you can be on your way to becoming a Sun Devil.

Registering for classes

Use the Transfer Guide

The Transfer Guide is a helpful online tool to assist you in reviewing how your credits will transfer to ASU. Manage your Transfer Pathways, requested course evaluations, saved course searches, saved exam searches and more.

tcg.asu.edu

Start the New Transfer Student Orientation Experience

In the virtual transfer student orientation, you will prepare to take classes in the fall by completing essential next steps for enrollment. To access it, log in to **My ASU** to view details under Priority Tasks, or check out the New Transfer Student Orientation Experience website at **newstudentorientation.apps.asu.edu**. It's important to complete the New Transfer Student Orientation Experience as soon as possible (if you haven't already) so you're prepared to connect with your advisor and register for classes.

my.asu.edu

Degree Audit Reporting System

Undergraduate students review their degree audit with their academic advisor. Students may request degree audits from DARS Self-Service or from My ASU by selecting My Progress Reports (DARS) under My Programs and eAdvisor.

provost.asu.edu/curriculum-development/dars

Request final transcripts

As soon as you graduate or complete your current semester or term, request for your college to send an official final transcript to ASU's Admission Services.

admission.asu.edu/transcripts

Submit your MMR immunization verification form

You must submit your measles (rubeola), mumps and rubella immunization form before you can register for classes. You can fax, email or mail your records to ASU Health Services.

eoss.asu.edu/health/parents/immunization

Financial aid and support

Submit your FAFSA

The 2023–2024 Free Application for Federal Student Aid is available now. Submit your completed FAFSA as soon as possible. ASU's Federal School Code is 001081. If you've already submitted your application, be sure to add ASU's Federal School Code.

tuition.asu.edu/fafsa/admit

Apply for scholarships

Transfer scholarships are available to help pay for tuition, housing, books and other costs when you transfer to ASU. You can continue to apply for scholarships throughout your time at ASU.

tuition.asu.edu/scholarships/transfer/admit

Use the Budget Worksheet

Creating an annual budget is an important part of your ASU experience — it helps you understand your total costs, how your financial aid awards help cover those costs, and if there might be a remaining balance due to ASU after your aid is applied.

students.asu.edu/budget/admit

Tuition Estimator

Use the Tuition Estimator to estimate your annual tuition and fees.

students.asu.edu/tuition/admit

Student employment

ASU offers thousands of well-paying, flexible student job opportunities on campus. Obtain skills that will complement your academic performance.

students.asu.edu/jobs/admit

Important to-do items

Activate your ASURITE User ID

Your ASURITE User ID grants you access to My ASU and university services. See your admission letter for details if you haven't activated your ASURITE User ID yet.

asu.edu/asurite

Email

You will select to have your ASU email forwarded to a personal account after your ASURITE is activated. You'll have access to your official ASU email address when classes begin.

Complete your orientation

If your degree program hosts an orientation, you can find the details on My ASU, as well as familiarize yourself with university resources and services.

my.asu.edu

Explore housing options

Benefits of living on or near campus include easier access to networking and career development opportunities, campus events, professors, and academic support.

housing.asu.edu/upper-division-housing offcampushousing.asu.edu

Attend enrollment information events

Learn about the admission and enrollment processes at ASU with the help of academic team members and current students. visit.asu.edu

Need help?

We're here for you.

As a new Sun Devil, you have two main points of contact — your admission coordinator and your academic advisor. Connect with your admission coordinator for everything you need to know about ASU. Ready to pick out classes and review transfer credits? Go to My ASU to find your academic advisor's contact information and get in touch. We are all here to ensure your questions are answered as you work toward registering for courses at ASU. We host virtual and in-person events and orientation sessions to keep you connected, and you can schedule one-on-one advising appointments at your convenience. Get in touch today at asu.edu/findmyrep and my.asu.edu.

Useful links

Degrees asu.edu/degreelist

Financial Aid and Scholarship Services tuition.asu.edu/fafsa/admit

Student Accessibility and Inclusive Learning Services eoss.asu.edu/accessibility

Student Success Center success.asu.edu

Pat Tillman Veterans Center veterans.asu.edu

Parking and transportation cfo.asu.edu/transportation

#1 in the U.S. for innovation

ASU ahead of MIT and Stanford

-U.S. News & World Report, 7 years, 2018-2022

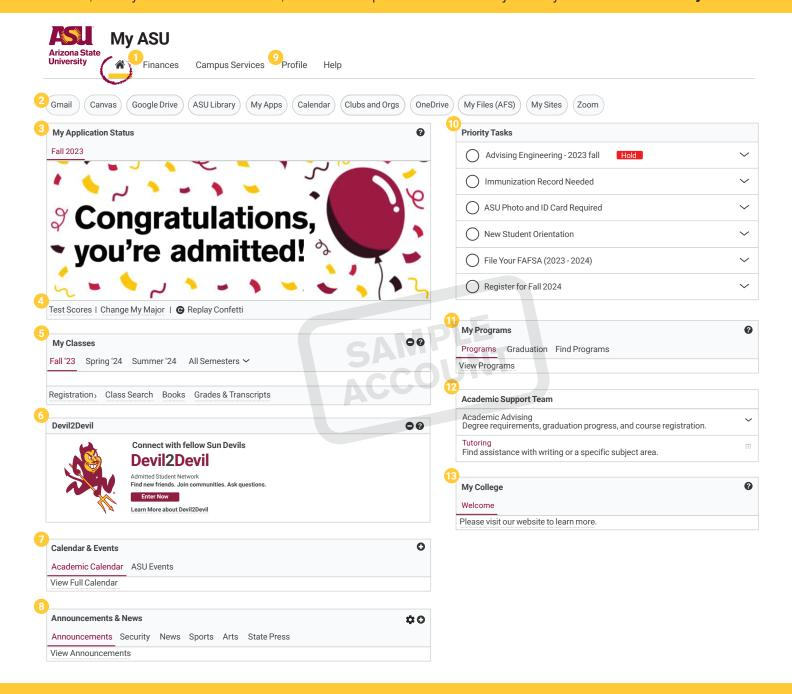






Your guide to My ASU

My ASU is an important tool for you to use during your ASU experience. Log in daily to see your class schedule and grades, get to-do list notifications, find all your financial aid information, and more. This quick introduction shows you what you need to know about **My ASU**.



1 Finances

Visit the **Finances** tab on My ASU to view and act on your financial aid, enroll in direct deposit, and grant My ASU Parent Guest Access.

2 Gmail

You will select to have your ASU email forwarded to a personal account after your ASURITE User ID is activated. You'll have access to your official ASU email address when classes begin.

- 3 My Application Status
 - View or change your major and residency status.
- View your ACT, SAT, AP and math placement scores.

5 My Classes

After you meet with your advisor and register for classes, you will see your semester schedule, required books and grades.

6 Devil2Devil

Connect with fellow Sun Devils to make new friends, join communities and ask questions about your upcoming term.

- Calendar & Events Academic Calendar Keep up with important academic dates including class registration, summer sessions and academic holidays.
- 8 Announcements & News
 Get the latest news and updates about all things ASU.

9 Profile

Update personal information such as your mailing address, phone number and email.

10 Priority Tasks

Check your Priority Tasks box for your next steps in the enrollment process and any financial aid action items

11 My Programs

Use this section to access your major map and ensure you're on track toward graduation.

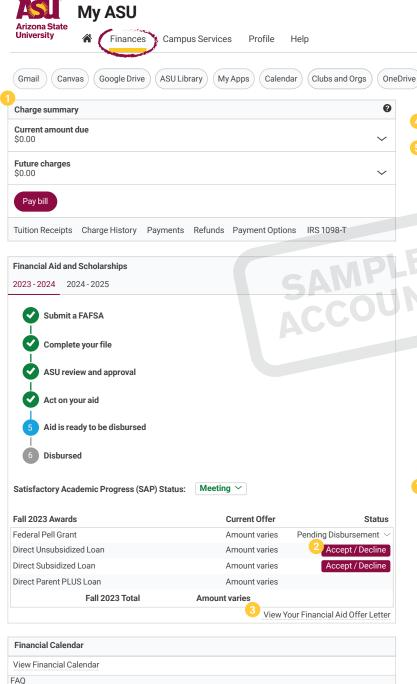
12 Academic Support Team

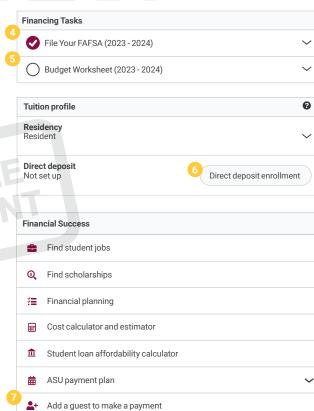
Find contact information and schedule an appointment with your advisor so you can enroll in classes.

13 My College

Find updates from your college, plus news and events from around the university.

Stay on top of your finances





My Files (AFS)

(My Sites)

Zoom

1 Charge summary

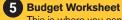
Check your current and future charges and make payments to your account.

- 2 Accept/Decline Loans
 - View your loan offers and accept or decline the amount you need.
- 3 Financial Aid Offer Letter

Review your financial aid offer letter to learn more about your award details and important renewal information.

4 File your FAFSA

All students are encouraged to file the Free Application for Federal Student Aid to learn how much financial aid they are eligible for.



This is where you can calculate your total estimated cost of attendance, including tuition and fees, housing, food, and books.

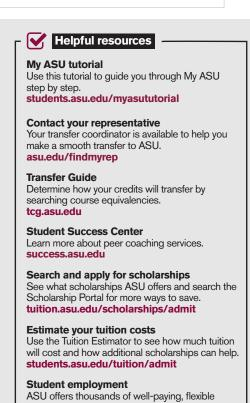
6 Enroll in direct deposit

Direct deposit to your bank account is a fast and efficient way to receive student account refunds, including financial aid.

7 Add a guest to make a payment Grant My ASU access to your parents or other guests so they can view your account and make payments.







student job opportunities on campus. **students.asu.edu/jobs/admit**