
Your guide to My ASU

My ASU is an important tool for you to use during your ASU experience. Log in daily to see your class schedule, grades, to-do list items, financial information and more. This guick introduction shows you what you need to know about My ASU.



1 Finances

Visit the **Finances** tab on My ASU to view and act on your financial aid, enroll in direct deposit, and pay your account charges.

2 Gmai

You can select to have your ASU email forwarded to a personal account after your ASURITE User ID is activated. You'll have access to your official ASU email address when classes begin.

- My Application Status
 Change your major and view your residency
- 4 Test Scores
 View your ACT, SAT, AP and math placement scores.

5 My Classes

After you meet with your academic advisor and register for classes, you will see your semester schedule, required books and grades.

6 Devil2Devil

Connect with fellow Sun Devils to make new friends, join communities and ask questions about your upcoming term.

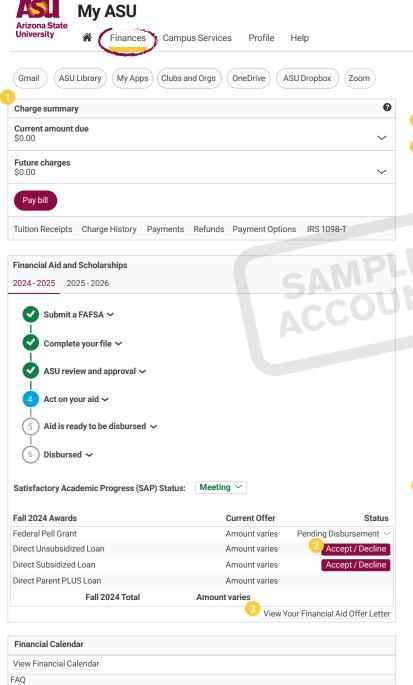
- 7 Calendar & Events Academic Calendar Keep up with important academic dates including class registration, summer sessions and academic holidays.
- 8 Announcements & News
 Get the latest news and updates about all things ASU.

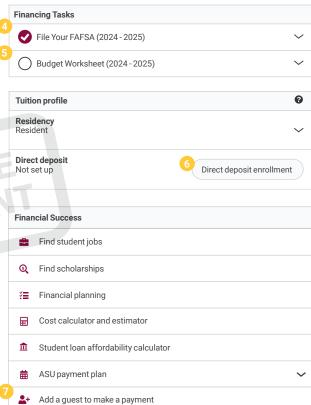
Profile
Update personal information such as your

mailing address, phone number and email, and grant My ASU Parent Guest Access.

- 10 Priority Tasks
 Check your Priority Tasks box for your next
 steps in the enrollment process and any
 financial aid action items.
- 11 My Programs
 Use this section to access your major map and ensure you're on track toward graduation.
- 12 Academic Support Team
 Find contact information and schedule an appointment with your academic advisor so you can enroll in classes.
- 13 My College
 Find updates from your college, plus news
 and events from around the university.

Stay on top of your finances





Charge summary


Check your current and future charges and make payments to your account.

- **Accept/Decline loans**
 - View your loan offers and accept or decline the amount you need.
- Financial Aid Offer Letter

Review your financial aid notification letter to learn more about your award details and important renewal information.

File your FAFSA

All students are encouraged to file the Free Application for Federal Student Aid to learn how much federal financial aid they are eligible for.



This is where you can calculate your total estimated cost of attendance, including books, course materials, supplies, and equipment and living expenses.

6 Enroll in direct deposit

Direct deposit to your bank account is a fast and efficient way to receive student account refunds, including financial aid.

Add a guest to make a payment

Grant My ASU access to your parents or other guests so they can view your account and make payments.





