
Your guide to My ASU

My ASU is an important tool for you to use during your ASU experience. Log in daily to see your class schedule, grades, to-do list items, financial information and more. This guick introduction shows you what you need to know about My ASU.



Visit the Finances tab on My ASU to view and act on your financial aid, enroll in direct deposit, and pay your account charges.

You can select to have your ASU email forwarded to a personal account after your ASURITE User ID is activated. You'll have access to your official ASU email address when classes begin.

- **My Application Status**
- **Test Scores**
- Change your major and view your residency
 - View your ACT, SAT, AP and math placement scores

My Classes

After you meet with your academic advisor and register for classes, you will see your semester schedule, required books and grades.

6 Devil2Devil

Connect with fellow Sun Devils to make new friends, join communities and ask questions about your upcoming term.

- Calendar & Events Academic Calendar Keep up with important academic dates including class registration, summer sessions and academic holidays.
- **Announcements & News** Get the latest news and updates about all things ASU.

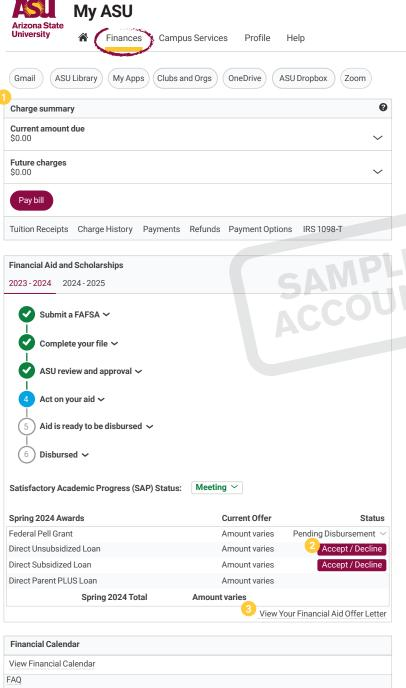
graduation.

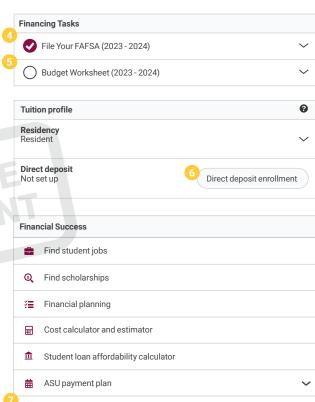
Update personal information such as your mailing address, phone number and email, and grant My ASU Parent Guest Access.

10 Priority Tasks Check your Priority Tasks box for your next steps in the enrollment process and any financial aid action items.

- 11 My Programs Use this section to access your major map and ensure you're on track toward
- 12 Academic Support Team Find contact information and schedule an appointment with your academic advisor so you can enroll in classes
- Find updates from your college, plus news and events from around the university.

Stay on top of your finances







eligible for.

Check your current and future charges and make payments to your account.

- 2 Accept/Decline loans
 - View your loan offers and accept or decline the amount you need.
- 3 Financial Aid Offer Letter
 Review your financial aid notification letter to learn more about your award details and
- important renewal information.

 4 File your FAFSA
 All students are encouraged to file the Free
 Application for Federal Student Aid to learn
 how much federal financial aid they are

5 Budget Worksheet

This is where you can calculate your total estimated cost of attendance, including books, course materials, supplies, and equipment and living expenses.

6 Enroll in direct deposit

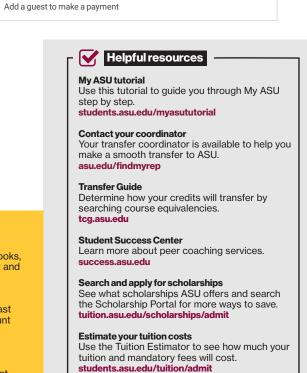
and make payments.

Direct deposit to your bank account is a fast and efficient way to receive student account refunds, including financial aid.

7 Add a guest to make a payment Grant My ASU access to your parents or other guests so they can view your account







Student employment
ASU offers thousands of well-paying, flexible
student job opportunities on campus.
students.asu.edu/jobs/admit